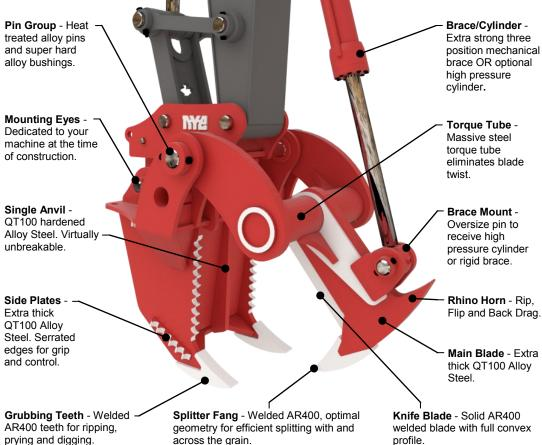


## **AXE Stump Harvester**





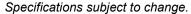


## **AXE Series Typical Specifications**

Carrier	Model	Tip Radius mm [in]	Weight kg [lb]		
13 - 17 t	AXE150	824 [32]	527 [1,160]		
16 - 24 t	AXE200	919 [36]	742 [1,633]		
22 - 28 t	AXE250	1,066 [42]	1,179 [2,594]		
25 - 38 t	AXE350	1,141 [45]	1,378 [3,032]		
35 - 50 t	AXE450	1,428 [56]	2,253 [4,957]		

nye.ca/axe

All Nye products are warranted to be free of defects in materials and workmanship for a period of 2 years or 2,000 hours.





nye.ca/terms

#### The New AXE Stump Harvester:

The Nye AXE heavy duty stump harvester is our price point alternative to the premium SHX model. The AXE features welded AR400 teeth and a straight knife for stump processing where equipment cost is a deciding factor.

The replaceable AR400 teeth and piercing tip are welded-in solid, so they cannot fall out and damage grinders and other downstream processing equipment. Simple maintenance by welding and hard-facing keeps the points sharp and ready for action. The AXE harvester has no pinned in teeth or regular replacement parts to buy.

Simplified blade geometry – The AXE harvester has a single, welded-in AR400 blade with the same CNC sculpted full-convex edge as used on our premium SHX compound blade harvesters. You get the same heavy duty blade technology in a slightly less aggressive, less expensive yet easier to maintain harvester. A single AR400 anvil provides a solid striking surface for the blade, making quick work cross cutting logs and roots.

Nye stump harvesters are easy to install, safe, silent to operate and available in Quick Coupler and Pin Grabber compatible versions.

AXE - The best there is, from the King of Heavy Duty!

#### mechanical – Heavy duty hydraulic

 Heavy duty hydraulic brace articulates cutting blade and fang for maximum versatility.

Features & Benefits

- Power action geometry yields unsurpassed splitting force, both radially and axially.
- Wide Opening allows a clean purchase from any angle.

#### **Cross Cutting**



#### Solid Blade Design



### **QAU Compatible**



Scan for videos →





**Nye Manufacturing Ltd.** 3585 Mavis Rd.

3585 Mavis Rd. Mississauga, ON L5C 1T7 Canada +1 905 897 2311

sales@nye.ca nye.ca

National Attachments, Inc. 29 Olde Canal Way Gorham, ME 04038

(800) 839 9981 sales@nationalattachments.com





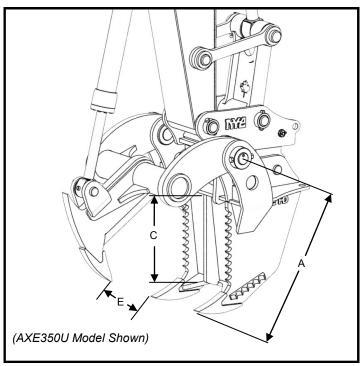
# **AXE Specifications**

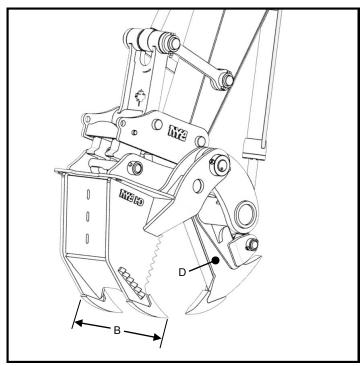




CARRIER [x1000lbs]	MODEL¥	TOOTH*	WEIGHT	TIP RADIUS (A)	WIDTH (B)	LENGTH (C)	THICKNESS (D)	OPENING (E)
13 - 17 t [29 - 37]	AXE150	2 1/2"	527 [1,160]	824 [32]	420 [16.5]	410 [16]	2 1/2"	1,188 [47]
	AXE150Q		650 [1,430]	875 [34]	440 [17]	556 [22]		1,213 [48]
	AXE150U		725 [1,450]	875 [34]	440 [17]	556 [22]		1,213 [48]
16 - 24 t [35 - 53]	AXE200	2 1/2"	742 [1,633]	919 [36]	452 [18]	615 [24]	2 1/2"	1,261 [50]
	AXE200Q		865 [1,903]	945 [37]	482 [19]	655 [26]		1,448 [57]
	AXE200U		1,002 [2,205]	1,051 [41]	520 [20.5]	675 [27]		1,677 [66]
22 - 28 t [48 - 62]	AXE250	3"	1,179 [2,594]	1,066 [42]	540 [21]	788 [31]	3"	1,690 [67]
	AXE250Q		1,206 [2,653]	1,103 [43]	550 [22]	790 [31]		1,730 [68]
	AXE250U		1,245 [2,739]	1,125 [44]	565 [22]	790 [31]		1,765 [69]
26 - 38 t [57 - 84]	AXE350	3"	1,378 [3,032]	1,141 [45]	574 [22.5]	793 [31]	3"	1,782 [70]
	AXE350Q		1,548 [3,406]	1,275 [50]	605 [23]	800 [31]		1,956 [77]
	AXE350U		1,911 [4,205]	1,330 [52]	621 [24]	800 [31]		2,269 [89]
35 - 50 t [77 - 110]	AXE450	3 1/2"	2,253 [4,957]	1,428 [56]	655 [26]	825 [32]	3 1/2"	2,275 [90]
	AXE450Q		2,650 [5,830]	1,523 [60]	715 [28]	868 [34]		2,450 [96]
	AXE450U		3,200 [7,040]	1,650 [65]	715 [28]	893 [35]		2,793 [110]

<sup>\*</sup> Q = Quick Coupler, U = QAU compatible \* Customer's choice Specifications subject to change Units of Measure: kg [lb] and mm [in]





Nye Manufacturing Ltd. 3585 Mavis Rd. Mississauga, ON L5C 1T7 Canada +1 905 897 2311 sales@nye.ca nye.ca

National Attachments, Inc. 29 Olde Canal Way Gorham, ME 04038 (800) 839 9981 sales@nationalattachments.com



